

PT46oXL Pressure Sensors

IDEAL FOR ABRASIVE AND CORROSIVE
MELT PRESSURE APPLICATIONS



Description

The PT460XL Series transducer is a $\pm 1.0\%$ sensor ideal for abrasive and/or corrosive melt pressure applications requiring simple installation, repeatability and reliability. The PT460XL transducers provide the industry standard 3.33 mV/V signal designed to work with most pressure indicators. Optional thermocouple or RTD configurations are available to provide melt temperature. The PT460XL features a 1/2-20 UNF thread for installation in standard transducer mounting holes and can be supplied with a variety of electrical connections.

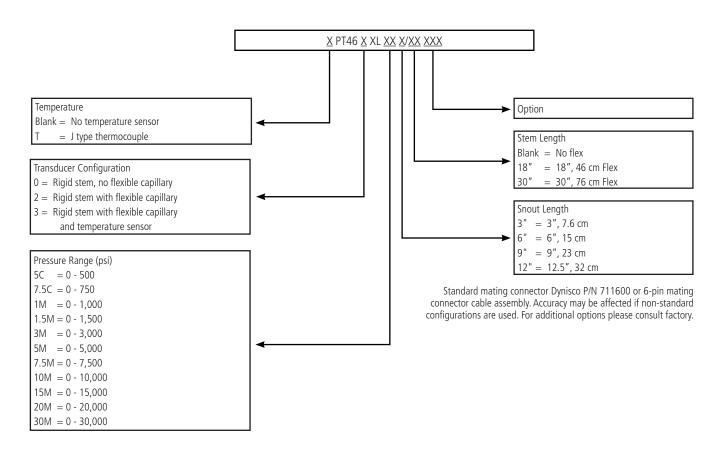
Features

- Accuracy better than ±1.0%
- Inconel diaphragm
- Superior temperature stability
- Patented sensing element
- 0 3,000 to 0 -30,000 psi
- Internal 80% shunt calibration

Performance Characteristics	
Combined Error:	±1.0% FSO, (Including Linearity, Repeatability & Hysteresis)
Repeatability:	±0.2% FS0
Maximum Pressure:	2 x full range or 35,000 psi (whichever is less)
Configuration:	Four active arm bonded Wheatstone bridge strain gage
Bridge Resistance:	Input: 345 Ohms minimum; Output: 350 Ohms ±10%
Output:	3.33 mV/V ±2.0%
Zero Balance:	±10% full scale
Input Voltage:	10 Vdc recommended, 12 Vdc maximum
Internal Shunt Calibration (R-Cal):	80% FSO ±1.0%
Insulation Resistance:	1,000 megohms at 50 Vdc

Temperature & Mechanical Characteristics		
Transducer Diaphragm:		
Maximum Diaphragm Temperature:	750°F (400°C)	
Zero Shift (due to temperature change):	<20 psi/100°F maximum (<36 psi/100°C)	
Electronics Housing:		
Maximum Temperature:	250°F (121°C)	
Zero Shift (due to temperature change):	±0.05% full scale/°F maximum (±0.10% full scale/°C)	
Sensitivity Shift (due to temperature change):	$\pm 0.02\%$ full scale/°F maximum ($\pm 0.04\%$ full scale/°C)	
Mounting Torque:	500 inch/lbs. maximum	
Standard Wetted Parts:	Inconel 718	

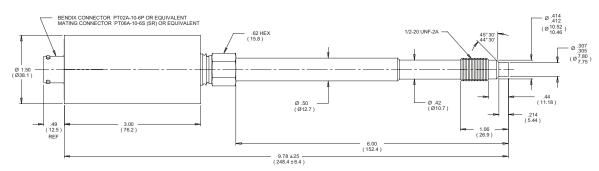
Ordering Guide for PT460XL Series

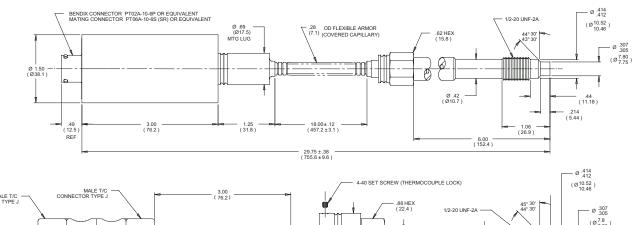


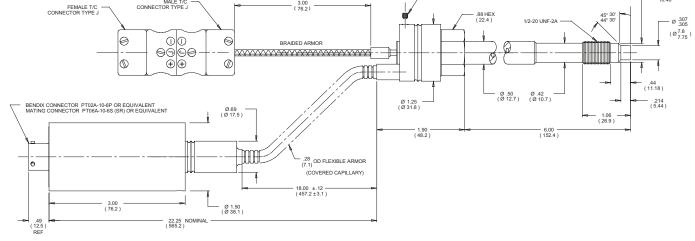
Dimensions

CONNECTOR WIRING	
PIN	FUNCTION
Α	SIGNAL +
В	SIGNAL -
С	EXCITATION +
D	EXCITATION -
E	INTERNAL
F	CAL RESISTOR

NOTES 1. DIMENSIONS ARE IN INCHES (MILLIMETERS)









All dimensions are inches (mm) unless otherwise specified. ©2016. Dynisco reserves the right to make changes without notice. DSPT460XL CE Refer to www.dynisco.com for access to Operator Manual and other support documentation.

www.dynisco.com

Dynisco

38 Forge Parkway Franklin, MA 02038 Hotline 1-800-Dynisco www.dynisco.com +1 508 541 9400

Phone Fax +1 508 541 6206 Email infoinst@dynisco.com Dynisco Europe, GmbH

Pfaffemstr. 21 Phone +49 7131 297 0 74078 Hellbronn +49 7131 297 166 Fax Germany Email dyniscoeurope@dynisco.com **Dynisco Shanghai**

Building 7A, No. 568 Longpan Rd Malu Jiading, 201801 China

+86 21 34074072-819 Phone Toll Free +86 400 728 9117 +86 21 34074025